



News Release Embargoed until 1200 ALMT / 0700 UTC 5 February 2025

FREEDOM HOLDING CORP. KAZAKHSTAN SERVICES PMI®

Business activity rebounds as 2025 begins

Renewed rise in business activity Strongest uptick in employment since August 2022

Cost inflation intensifies further

January marked a fresh rise in Kazakh service sector activity amid a stronger uptick in new business.

The latest PMI[®] data from Freedom Holding Corp. and S&P Global indicated a positive start to the year across Kazakhstan's service sector. Activity growth was renewed following a slight fall in the month prior, supported by a solid uptick in new business. Furthermore, firms accumulated workers at a faster pace, with the latest round of job creation the strongest seen since August 2022.

However, growth of the sector was accompanied by a further intensification of price pressures, with both input costs and output prices increasing at sharper rates than in December.

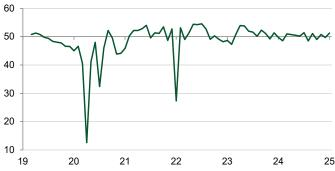
The headline figure is the Business Activity Index. This is calculated from a single question that asks for changes in the volume of business activity compared with one month previously. The index varies between 0 and 100, with a reading above 50 indicating an increase and below 50 a decrease. The index is adjusted for seasonal variation.

The headline index moved back above the neutral 50.0 mark in January, recording 51.3 from 49.7 in December. The latest increase in service sector activity, albeit modest, was the most pronounced since July last year.

Renewed growth in activity across the Kazakh service sector was underpinned by a strong uplift in new business received in January. Growth has now been observed in each of the last three survey periods, with the latest round of expansion the most marked in six months. According to panellists, improvement in demand trends, successful marketing campaigns and the introduction of new services underpinned growth.

Increasing volumes of new business also supported firms' decisions to raise their workforce numbers. A fifth successive monthly rise in payroll numbers was noted in January, with the latest round of job creation among the most pronounced

Freedom Holding Corp. Kazakhstan Services PMI Business Activity Index, sa, >50 = growth m/m



Data compiled 9-28 January 2025 Source: Freedom Holding Corp, S&P Global PMI. ©2025 S&P Global

Comment

Yerlan Abdikarimov, Director of Financial Analysis Department at Freedom Finance Global PLC (100% subsidiary of the Freedom Holding Corp.):

"Kazakhstan's services sector closed the first month of the year on a wave of optimism, overcoming the December slump thanks to strong growth in new orders, which also contributed to one of the highest rates of growth in payroll numbers since the series began six years ago. Along with the recovery in business activity, the market faced an acceleration in inflation, driven by high raw materials and logistics costs, as well as increased currency risks. Following cost inflation, which turned out to be the most pronounced since March last year, market participants increasingly shifted the burden of expenses to buyers. Sector representatives significantly improved their forecasts for the coming year on expectations of growing demand, business expansion, the launch of new projects and hopes for an improvement in the geopolitical situation."





since the series began in March 2019.

Growth seen at the start of the year is expected to be maintained as we progress further into 2025, with businesses expressing high levels of confidence. In fact, optimism was the greatest in ten months and historically elevated. Underpinning positive sentiment were hopes of improved demand conditions and a better geopolitical situation, as well as plans for advertising and the introduction of new services.

However, January data also revealed an intensification of inflationary pressures across the Kazakh service sector. Cost burdens rose at a stronger pace. The latest increase was sharp and the strongest since March of last year, albeit still muted by historical standards.

An improving demand environment enabled service providers to effectively transfer their costs to clients. January saw a sharp increase in charges, with the rate of output price inflation rising to an 11-month high, outpacing the long-term average.

FREEDOM HOLDING CORP. KAZAKHSTAN COMPOSITE PMI

Modest rise in Kazakh private sector activity recorded in January

The Kazakhstan Composite PMI Output Index printed above the neutral 50.0 mark for a third straight month in January. A reading of 51.3, down from 51.6 in December signalled a modest increase in private sector output, albeit one that was the weakest in the current sequence of growth.

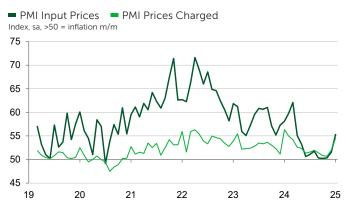
Both underlying sectors recorded modest increases in January, albeit trends differed with manufacturers noting a notable softening in the pace of expansion, while service providers recorded a fresh rise in business activity.

The rate of growth in new orders also eased slightly, but new business continued to rise solidly in January.

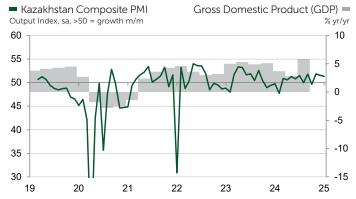
Confidence levels strengthened further across Kazakhstan's private sector in January. Optimism was at a nine-month high and historically elevated.

Private sector firms raised their payroll numbers, with January marking a solid increase that was the most pronounced since August 2022.

However, the start of the year also saw an escalation in price pressures, with the rate of output charge inflation exceeding the historical average.



Source: Freedom Holding Corp, S&P Global PMI. ©2025 S&P Global.



Source: Freedom Holding Corp, S&P Global PMI. ©2025 S&P Global.

Contact

Yerlan Abdikarimov Financial Analysis Department Director Freedom Finance Global PLC Yerlan.abdikarimov@ffin.kz Freedom Holding Corp.

Public Relations Department, Freedom Finance Global PLC pr@ffin.kz Freedom Holding Corp.

Maryam Baluch Economist S&P Global Market Intelligence T: +44 (0) 1344 327 213 maryam.baluch@spglobal.com

Corporate Communications S&P Global Market Intelligence press.mi@spglobal.com

If you prefer not to receive news releases from S&P Global, please email press.mi@spglobal.com. To read our privacy policy, click here.





Methodology

The Freedom Holding Corp. Kazakhstan Services PMI[®] is compiled by S&P Global from responses to questionnaires sent to a panel of around 250 service sector companies.

The sectors covered include consumer (excluding retail), transport, information, communication, finance, insurance, real estate and business services. The panel is stratified by detailed sector and company workforce size, based on contributions to GDP. Data collection began in March 2019.

Survey responses are collected in the second half of each month and indicate the direction of change compared to the previous month. A diffusion index is calculated for each survey variable. The index is the sum of the percentage of 'higher' responses and half the percentage of 'unchanged' responses. The indices vary between 0 and 100, with a reading above 50 indicating an overall increase compared to the previous month, and below 50 an overall decrease. The indices are then seasonally adjusted.

The headline figure is the Services Business Activity Index. This is a diffusion index calculated from a question that asks for changes in the volume of business activity compared with one month previously. The Services Business Activity Index is comparable to the Manufacturing Output Index. It may be referred to as the 'Services PMI' but is not comparable with the headline manufacturing PMI figure.

The Composite Output Index is a weighted average of the Manufacturing Output Index and the Services Business Activity Index. The weights reflect the relative size of the manufacturing and service sectors according to official GDP data. The Composite Output Index may be referred to as the 'Composite PMI' but is not comparable with the headline manufacturing PMI figure.

Underlying survey data are not revised after publication, but seasonal adjustment factors may be revised from time to time as appropriate which will affect the seasonally adjusted data series..

For further information on the PMI survey methodology, please contact economics@spglobal.com.

Freedom Holding Corp.

Freedom Holding Corp. is a diversified company. It provides financial services and brokerage services securities trading, investment research and consulting, investment banking and underwriting services, mortgages, insurance, telecommunications, online sales of airline tickets and event tickets, offer online supermarket services and many others.

The Holding, including subsidiaries, employs more than 6.8 thousand people.

The headquarter of Freedom Holding Corp. is in Almaty (Kazakhstan) with supporting administrative offices and subsidiaries locations in 22 countries including Kazakhstan, the United States of America, Cyprus, Poland, Spain, Uzbekistan, Azerbaidjan and others.

Freedom Holding Corp.'s common stocks are registered with the U.S. Securities and Exchange Commission and trades under the ticker symbol FRHC on the Nasdaq Capital Market.

www.freedomholdingcorp.com

S&P Global

S&P Global (NYSE: SPGI) provides essential intelligence. We enable governments, businesses and individuals with the right data, expertise and connected technology so that they can make decisions with conviction. From helping our customers assess new investments to guiding them through ESG and energy transition across supply chains, we unlock new opportunities, solve challenges and accelerate progress for the world.

We are widely sought after by many of the world's leading organizations to provide credit ratings, benchmarks, analytics and workflow solutions in the global capital, commodity and automotive markets. With every one of our offerings, we help the world's leading organizations plan for tomorrow, today.

www.spglobal.com

PMI by S&P Global

Purchasing Managers' IndexTM (PMI[®]) surveys are now available for over 40 countries and also for key regions including the eurozone. They are the most closely watched business surveys in the world, favoured by central banks, financial markets and business decision makers for their ability to provide up-to-date, accurate and often unique monthly indicators of economic trends.

www.spglobal.com/marketintelligence/en/mi/products/pmi

Disclaimer

The intellectual property rights to the data provided herein are owned by or licensed to S&P Global and/or its affiliates. Any unauthorised use, including but not limited to copying, distributing, transmitting or otherwise of any data appearing is not permitted without S&P Global's prior consent. S&P Global shall not have any liability, duty or obligation for or relating to the content or information ("Data") contained herein, any errors, inaccuracies, omissions or delays in the Data, or for any actions taken in reliance thereon. In no event shall S&P Global be liable for any special, incidental, or consequential damages, arising out of the use of the Data. Purchasing Managers' IndexTM and PMI[®] are either trade marks or registered trade marks of S&P Global Inc or licensed to S&P Global Inc and/or its affiliates.

This Content was published by S&P Global Market Intelligence and not by S&P Global Ratings, which is a separately managed division of S&P Global. Reproduction of any information, data or material, including ratings ("Content") in any form is prohibited except with the prior written permission of the relevant party. Such party, its affiliates and suppliers ("Content Providers") do not guarantee the accuracy, adequacy, completeness, timeliness or availability of any Content and are not responsible for any errors or omissions (negligent or otherwise), regardless of the cause, or for the results obtained from the use of such Content. In no event shall Content Providers be liable for any damages, costs, expenses, legal fees, or losses (including lost income or lost profit and opportunity costs) in connection with any use of the Content.